





Stylish open-air Boat and RV canopy coverage made simple

Quick!

Ready-made permit drawings for most of the country can be delivered in 10 days and material ready for installation within 4 weeks.

Easy!

The construction schedule is simplified since the steel subcontractor does not have to be on site while the concrete subcontractor pours the footings.

Clean!

Clean finish for maximum parking square footage for both straight and 60 degree angled implementations.

Scalable!

Modular design is engineered with 4-18 bays and up to 32 space and easily configured to best suit property.

Sustainable!

Made from 100% recycled materials with optional solar panel designs, the canopy extends the useful life and cost of ownership.



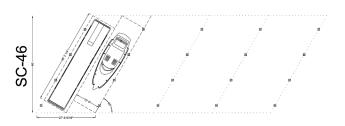
7.2 (36" Coverage)

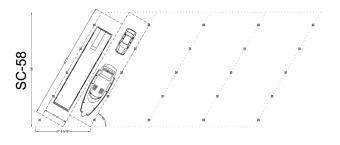


Design Criteria (Standard)

Stamped by Registered Professional Engineer Wind Load: 105 mph Ground Snow Load: 10 psf 12 ga 57 KSI Galvanized Framing 26 ga Galvanized Exposed Fastener Roof





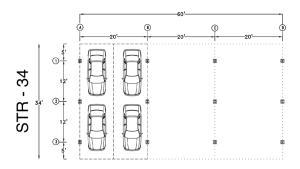


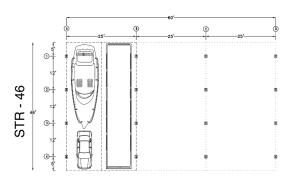


60 Degree Bay Options			
Depth	Length	Bays	Spaces
34' ~ 82'	110' ~ 388'	4 ~ 14	8 ~ 28
Starlight Bay Options			
Depth	Length	Bays	Spaces
34' ~ 46'		4 ~ 16	8 ~ 32

Scan to view the wind design map







Copyright © 2025, Elevate Structures, All Rights Reserved. FLYR_ShadeCaster_ES_250103